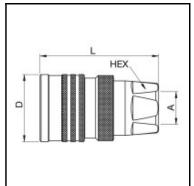
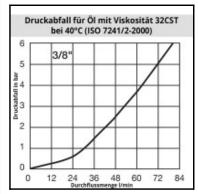
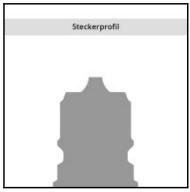


## **Datasheet of 3810 RVUV Quick coupling**









## Description

Hydraulic quick coupling straight-through, female thread G 3/8, nominal diameter 10, 350 bar, stainless steel AISI 316 L, seal FKM

The TEMA Standard Series is characterised by a low pressure drop and maximum flow capacity. The coupling system is available as double shut-off or straight through version. The 2500 can be used also as a single shut-off version.

## **Details**

| Series:                          | Т  |
|----------------------------------|--|
| Series long:                     | 3800   |
| Bore in mm:                      | 10   |
| Bore area in mm <sup>2</sup> :   | 80   |
| Size in general:                 | 3/8"   |
| Advantages:                      | High operating pressure. Compact dimension. Due to the Pressure Eliminator version for coupling and plug the connection is possible up to the operating pressure. Double safety through a double O-ring seal. A safety closing ring prevents unintentional uncoupling. |
| Coupled working pressure in bar: | 350  |
| Working temperature:             | -30°C up to +100°C (NBR) -25°C up to +200°C (FKM) depending on the medium.   |
| Shut-Off:                        | Quick coupling Straight-Through  |
| Connection:                      | Female thread 3/8"   |
| Connection type:                 | Female thread  |
| Material:                        | stainless steel AISI 316 L   |
| Material valve body:             | 1.4404   |
| Material sleeve:                 | 1.4404   |
| Material locking collar:         | 1.4404   |
| Material spring snap ring:       | 1.4310   |
| Material balls/pins:             | 1.3541   |
| Weight in kg:                    | 0,2  |
| Safety locking system:           | Yes  |
| Single-hand operation:           | Yes  |
| Two-hand operation:              | No   |
| Ball locking:                    | Yes  |
| Vacuum suitable:                 | No   |
| Flat-sealing:                    | No   |
| Pressure eliminator:             | No   |
| Hydraulics:                      | Yes  |

## **Dimensions**

| Connection A: | G 3/8" |
|---------------|--------|
| D mm:         | 34     |
| L mm:         | 60     |
| SW mm:        | 24     |