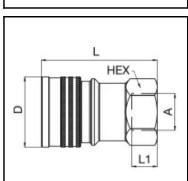
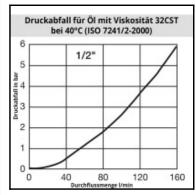
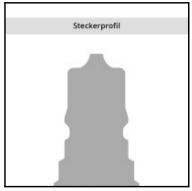


Datasheet of IB5011 V Quick coupling









Description

Hydraulic quick coupling double shut-off with pressure eliminator, female thread G 1/2, nominal diameter 12,5, 300 bar, brass, seal FKM

The Tema IB series plug profiles conform to ISO Standard 7241-1 series B and are compatible with other series complying with the same standard. To optimize performance and corrosion resisitance the female is made from brass and the male hardend steel.

Details

Series:	IB	
Series long:	IB5000	
Bore in mm:	12,5	
Bore area in mm ² :	122	
Size in general:	1/2"	
Advantages:	ISO-NormseriesB	
Coupled working pressure in bar:	300	
Working temperature:	-30°C up to +100°C (NBR) -25°C up to +200°C (FKM) depending on the medium.	
Shut-Off:	Quick coupling Double Shut-Off	
Connection:	Female thread 1/2"	
Connection type:	Female thread	
Material:	Brass	
Surface:	nickel plated and chrome plated	
Material valve body:	Brass	
Material sleeve:	Steel, zinc-plated, passivated, sealed	
Material valve:	Brass	
Material valve holder:	Brass	
Material spring snap ring:	1.4310	
Material balls/pins:	1.3544	
Weight in kg:	0,34	
Safety locking system:	No	
Single-hand operation:	No	
Two-hand operation:	Yes	
Ball locking:	Yes	
Vacuum suitable:	No	
Flat-sealing:	No	
Pressure eliminator:	Yes	
Hydraulics:	Yes	

Dimensions

Connection A:	G 1/2"
D mm:	39
L mm:	66
L1 mm:	14
SW mm:	33