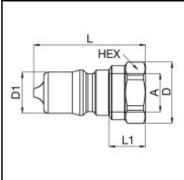
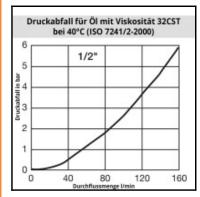
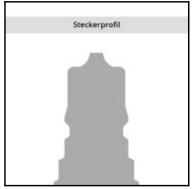


Datasheet of IB5020 Hydraulic plug









Description

Hydraulic plug double shut-off, female thread G 1/2, nominal diameter 12,5, 300 bar, steel, seal NBR

The Tema IB series plug profiles conform to ISO Standard 7241-1 series B and are compatible with other series complying with the same standard. To optimize performance and corrosion resisitance the female is made from brass and the male hardend steel.

Details

Series:	IB
Series long:	IB5000
Bore in mm:	12,5
Bore area in mm ² :	122
Size in general:	1/2"
Advantages:	ISO-NormseriesB
Coupled working pressure in bar:	300
Working temperature:	-30°C up to +100°C (NBR) -25°C up to +200°C (FKM) depending on the medium.
Shut-Off:	Plug Double Shut-Off
Connection:	Female thread 1/2"
Connection type:	Female thread
Material:	Steel
Surface:	zinc plated, passivated, sealed
Material valve body:	steel hardened
Material valve:	Brass
Material valve holder:	Zinc cast
Material spring snap ring:	1.4310
Weight in kg:	0,095
Safety locking system:	No
Single-hand operation:	No
Two-hand operation:	Yes
Ball locking:	Yes
Vacuum suitable:	No
Flat-sealing:	No
Pressure eliminator:	No
Hydraulics:	Yes

Dimensions

Connection A:	G 1/2"
D mm:	31
D1 mm:	23,6
L mm:	48
L1 mm:	14
SW mm:	28