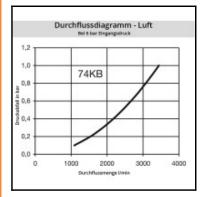
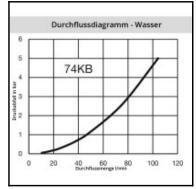
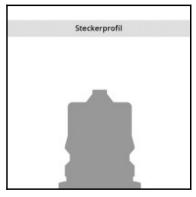


Datasheet of 74KBIW21MEX Quick coupling with female thread D U S T R I E









Description

Quick coupling double shut-off, female thread G 1/2, nominal diameter 11, <150 bar, brass, seal EPDM

Coupling series 74kb with plug profile compliant with ISO 7241-1 series B. Particularly suited to use with liquid medio. Coupling system with two-hand operation, i.e. both hands are required when coupling/uncoupling. The coupling series stands out for its high flow rates against a low pressure drop.

Details

Series:	74	
	74KB	
Series long: Bore in mm:	11	
	L C C C C C C C C C C C C C C C C C C C	
Bore area in mm²:	95	
Advantages:	Particularly suited to use with liquid medio. Double Oring sealing.	
Working pressure:	150 bar maximum static working pressure with safety factor 4 to 1.	
Working temperature:	-20°C up to +100°C (NBR) -15°C up to +200°C (FKM)depending on the medium.	
Shut-Off:	Quick coupling Double Shut-Off	
Connection:	Female thread 1/2"	
Connection description:	Female pipe thread of Whitworth form ISO 228 1/2"	
Connection type:	Female thread	
Material:	Brass	
Material description:	Brass CuZn39Pb3 2.0401 (except sleeve)	
Seal description:	Ethylene-propylene-diene rubber	
Surface:	blank finish	
Material connection:	Brass	
Material valve body:	Brass	
Material sleeve:	Brass	
Material valve:	Brass	
Material spring snap ring:	stainless steel AISI 301	
Material balls/pins:	Stainless steel AISI 420	
Weight in kg:	0,406	
Self-venting coupling:	No	
Safety locking system:	No	
Single-hand operation:	No	
Two-hand operation:	Yes	
Ball locking:	Yes	
Pin lock:	No	
Ultra-FLO-valve:	No	
Vacuum suitable:	Yes	
Water-resistant:	Yes	
Flat-sealing:	No	
Suitable breath / respiratory protection:	Yes	
Pressure eliminator:	No	
Hydraulics:	No	
Pneumatics:	Yes	
Standard product:	Yes	
Mould coupling:	Yes	

Dimensions

Connection A:	G 1/2
D mm:	44,5
L mm:	76
L1 mm:	16
SW mm:	27