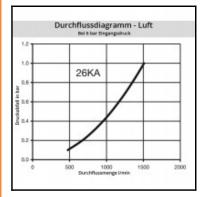
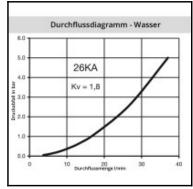


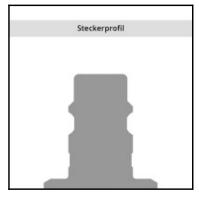
# Datasheet of 26KAAW17MEX Quick coupling with male thread D U S T R I



# L1 P







## Description

Quick coupling single shut-off, male thread G 3/8, nominal diameter 7,2, <35 bar, brass, seal EPDM

Universal brass coupling with European standardindustrial profile. Coupling system with single-hand operation and standard-valve. Small mass size. The ergonomics leeve design prevents dirt on the valve body.

### Details

Series:	26	
Series long:	26KA	
Bore in mm:	7,2	
Bore area in mm²:	40	
Advantages:	One-hand operation. European standard.	
Compatibility:	RECTUS 25 RECTUS 1600/1625 TEMA 1600	
Working pressure:	35 bar maximum static working pressure with safety factor 4 to 1.	
Working temperature:	-20°C up to +100°C (NBR) -40°C up to +120/150°C (EPDM) -15°C up to +200°C (FKM) depending on the medium.	
Shut-Off:	Quick coupling Single Shut-Off	
Connection:	Male thread 3/8"	
Connection description:	Male pipe thread of Whitworth form ISO 228 3/8"	
Connection type:	Male thread	
Material:	Brass	
Material description:	Brass CuZn39Pb3 2.0401 (except sleeve)	
Seal description:	Ethylene-propylene-diene rubber	
Surface:	blank finish	
Material connection:	Brass	
Material valve body:	Brass	
Material sleeve:	Brass	
Material valve:	Brass	
Material spring snap ring:	stainless steel AISI 301	
Material balls/pins:	Stainless steel AISI 420	
Weight in kg:	0,0752	
Self-venting coupling:	No	
Safety locking system:	No	
Single-hand operation:	Yes	
Two-hand operation:	No	
Ball locking:	No	
Pin lock:	Yes	
Ultra-FLO-valve:	No	
Vacuum suitable:	Yes	
Water-resistant:	Yes	
Flat-sealing:	No	
Suitable breath / respiratory protection:	No	
Pressure eliminator:	No	
Hydraulics:	No	
Pneumatics:	Yes	
Standard product:	Yes	
Mould coupling:	No	
	L ·	

### **Dimensions**

Connection A:	G 3/8
D mm:	25
L mm:	41
L1 mm:	9
SW mm:	22