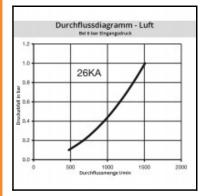
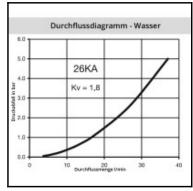


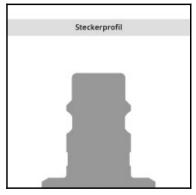
Datasheet of 26SFIW10MXX Plug with female thread



L L1







Description

Plug straight-through, female thread G 1/8, nominal diameter 7,2, <35 bar, brass

Universal brass coupling with European standardindustrial profile. Coupling system with single-hand operation and standard-valve. Small mass size. The ergonomics leeve design prevents dirt on the valve body.

Details

Series:	26	
Series long:	26SF	
Bore in mm:	7,2	
Bore area in mm ² :	40	
Advantages:	One-hand operation. European standard.	
Compatibility:	RECTUS 25 RECTUS 1600/1625 TEMA 1600	
Working pressure:	35 bar maximum static working pressure with safety factor 4 to 1.	
Working temperature:	-20°C up to +100°C (NBR) -40°C up to +120/150°C (EPDM) -15°C up to +200°C (FKM) depending on the medium.	
Shut-Off:	Plug Straight-Through	
Connection:	Female thread 1/8"	
Connection description:	Female pipe thread of Whitworth form ISO 228 1/8"	
Connection type:	Female thread	
Material:	Brass	
Material description:	Brass CuZn39Pb3 2.0401 (except sleeve)	
Surface:	blank finish	
Weight in kg:	0,0173	
Self-venting coupling:	No	
Safety locking system:	No	
Single-hand operation:	Yes	
Two-hand operation:	No	
Ball locking:	No	
Pin lock:	No	
Ultra-FLO-valve:	No	
Vacuum suitable:	Yes	
Water-resistant:	Yes	
Flat-sealing:	No	
Suitable breath / respiratory protection:	No	
Pressure eliminator:	No	
Hydraulics:	No	
Pneumatics:	Yes	
Standard product:	No	
Mould coupling:	No	

Dimensions

Connection A:	G 1/8
L mm:	30
L1 mm:	7
SW mm:	14