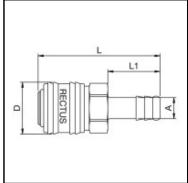

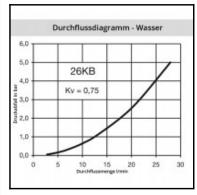



Datasheet of 26KBTF13MPX Quick coupling with hose barb N D U S











Description

Quick coupling double shut-off, hose barb 13mm (1/2), nominal diameter 7,2, <35 bar, brass, seal NBR

Universal brass coupling with European standard industrial profile. Coupling system with single-hand operation and standard-valve. Small mass size. The ergonomic sleeve design prevents dirt on the valve body.

Details

Series:	26	
Series long:	26KB	
Bore in mm:	7,2	
Bore area in mm²:	40	
Advantages:	One-hand operation. European standard.	
Working pressure:	35 bar maximum static working pressure with safety factor 4 to 1.	
Working temperature:	-20°C up to +100°C (NBR) -40°C up to +120/150°C (EPDM) -15°C up to +200°C (FKM) depending on the medium.	
Shut-Off:	Quick coupling Double Shut-Off	
Connection:	Hose barb 13mm LW(1/2")	
Connection description:	Hose barb 13mm LW(1/2")	
Connection type:	Hose barb	
Material:	Brass	
Material description:	Brass CuZn39Pb3 2.0401 (except sleeve)	
Seal description:	Nitrite-butadiene rubber	
Surface:	blank finish	
Material connection:	Brass	
Material valve body:	Brass	
Material sleeve:	Brass	
Material valve:	Brass	
Material spring snap ring:	Stainless steel AISI 301, hardened	
Material balls/pins:	Stainless steel AISI 420, hardened	
Material seal:	Perbunan®	
Weight in kg:	0,0804	
Self-venting coupling:	No	
Safety locking system:	No	
Single-hand operation:	Yes	
Two-hand operation:	No	
Ball locking:	No	
Pin lock:	Yes	
Ultra-FLO-valve:	No	
Vacuum suitable:	Yes	
Water-resistant:	Yes	
Flat-sealing:	No	
Suitable breath / respiratory protection:	No	
Pressure eliminator:	No	
Hydraulics:	No	
Pneumatics:	Yes	
Standard product:	No	
Mould coupling:	No	

Dimensions

Connection A:	13 mm
D mm:	25
L mm:	58
L1 mm:	25
SW mm:	21